

# **Middle Schools**

WCSD School Climate and Safety Staff Survey Spring 2017



Report created by Panorama Education



# **Summary**

Topic Description	Results	Benchmark
Early release wednesdays	78%	
Expectations of success	93%	
Fairness and respect	81%	
Home-school communication	91%	
Instructional focus	83%	
Parent involvement	35%	
Physical environment	<b>75</b> %	
Quality of wcsd	55%	
Safety	92%	
Social emotional learning	85%	
Staff collaboration	84%	
Staff-student relationships	89%	
Student behaviors	76%	



**Work stress** 

**71**%

576 teacher & staff responses





## Early release wednesdays

Your average

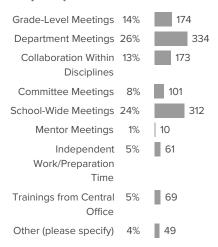
576 responses

**78**%

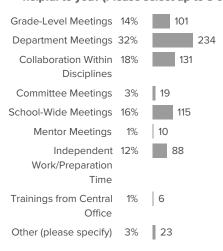
District average: **72%** Washoe County School District

How did teachers & staff respond?

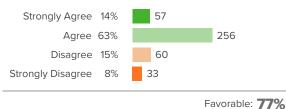
#### Q.1: How are you using the time provided on early release Wednesdays? (please select up to three options)



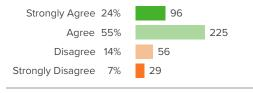
#### Q.2: Of those you selected, what, if any, are the most helpful to you? (Please select up to 3 options)



#### Q.3: I am satisfied with the amount of time provided on early release Wednesdays.



Q.4: The time provided for early release Wednesdays is used productively.

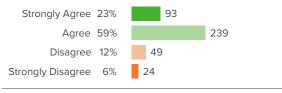


Favorable: 79%



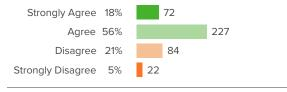


# Q.5: I apply the knowledge that I gain from participation in early release Wednesdays in my classroom practice.



Favorable: 82%

# Q.6: The discussion focus of early release Wednesdays is consistent over time.



Favorable: 74%





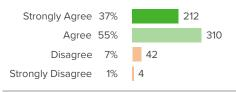
# **Expectations of success**

Your average 93% 576 responses

District average: **94%** Washoe County School District

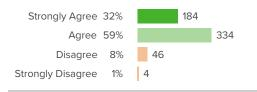
How did teachers & staff respond?

#### Q.1: Staff at my school set high expectations for students' achievement.



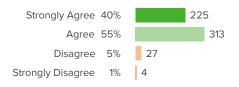
Favorable: 92%

#### Q.2: Staff at my school work hard to motivate students who show low interest in school work.



Favorable: 91%

#### Q.3: Staff at my school work hard to make sure that students stay in school.



Favorable: 95%





# **Fairness and respect**

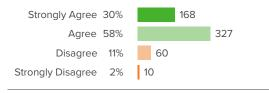
Your average

576 responses

District average: **85%** Washoe County School District

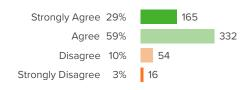
How did teachers & staff respond?

#### Q.1: Staff respect all students at my school.



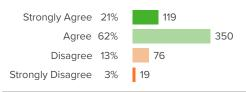
Favorable: 88%

#### Q.2: Staff are professional when speaking of each other and/or administrators.



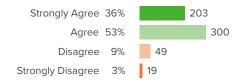
Favorable: 88%

#### Q.3: Students of different social backgrounds get along well at my school.



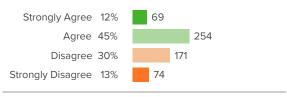
Favorable: 83%

#### Q.4: The rules and expectations about how students should behave at my school are fair.



Favorable: 88%

#### Q.5: The rules and expectations about student behavior are enforced equally by staff.



Favorable: 57%





### Home-school communication

Your average

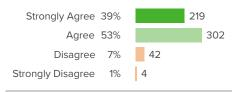
576 responses

91%

District average: 93% Washoe County School District

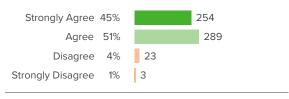
How did teachers & staff respond?

#### Q.1: Staff at my school believe that parents are partners in the educational process.



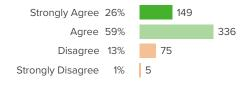
Favorable: 92%

#### Q.2: My school is welcoming to parents.



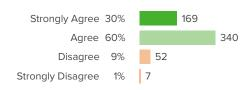
Favorable: 95%

#### Q.3: Staff at my school are expected to provide parents with ways to support their child's learning at home.



Favorable: 86%

#### Q.4: Staff at my school frequently update parents/guardians about their child's progress in their classrooms.



Favorable: 90%





### Instructional focus

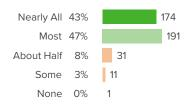
Your average

576 responses

District average: **84%** Washoe County School District

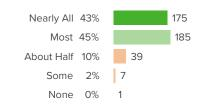
How did teachers & staff respond?

Q.1: How many teachers in this school...Emphasize teaching lessons in ways that are relevant to students.



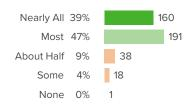
Favorable: 89%

Q.2: How many teachers in this school...Focus instruction on learning, not just remembering facts.



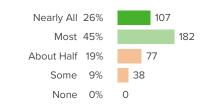
Favorable: 88%

Q.3: How many teachers in this school... Take responsibility for ensuring that all students master grade level objectives.



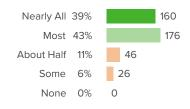
Favorable: 86%

Q.4: How many teachers in this school... Effectively differentiate instruction to meet the needs of students at all achievement levels.



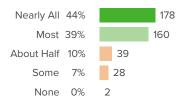
Favorable: 72%

Q.5: How many teachers in this school...Take responsibility for ensuring that the needs of students with special instructional requirements are addressed.



Favorable: 82%

Q.6: How many teachers in this school...Communicate with each other to make student learning consistent across classes within the same grade level.

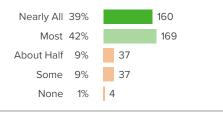


Favorable: 83%





Q.7: How many teachers in this school...Communicate with each other to make student learning consistent across grade levels.



Favorable: 81%





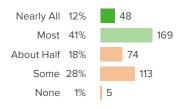
### **Parent involvement**

Your average 35% 576 responses

District average: **50%** Washoe County School District

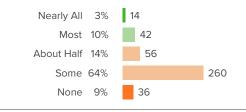
How did teachers & staff respond?

#### Q.1: How many of your students' parents/guardians support your teaching efforts?



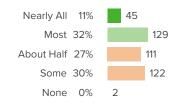
Favorable: 53%

#### Q.2: How many of your students' parents/guardians have asked you about ways they can support their child's learning at home?



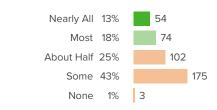
Favorable: 14%

#### Q.3: How many of your students' parents/guardians know how well their child is doing in your class?



Favorable: 43%

#### Q.4: How many of your students' parents have you met?



Favorable: 31%





# **Physical environment**

Your average

**75%** 

576 responses

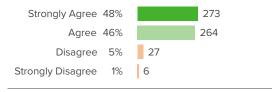
District average:

**79**%

Washoe County School District

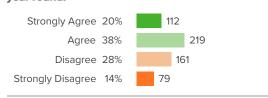
How did teachers & staff respond?

#### Q.1: My school building is clean.



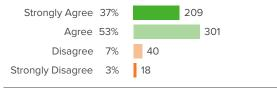
Favorable: 94%

#### Q.2: The temperature in my school is comfortable all year round.



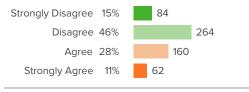
Favorable: 58%

#### Q.3: The bathrooms in my school are clean.



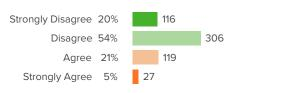
Favorable: 90%

#### Q.4: A lot of equipment at my school is broken or outdated.



Favorable: 61%

#### Q.5: Vandalism of school property is a problem at my school.



Favorable: 74%





# **Quality of wcsd**

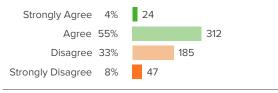
Your average **55%** 

576 responses

District average: **59%** Washoe County School District

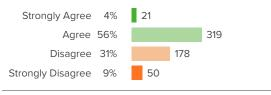
How did teachers & staff respond?

#### Q.1: I believe that most students who graduate from **Washoe County School District are nationally** competitive in the job market.



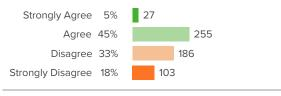
Favorable: 59%

#### Q.2: I believe that most students who graduate from **Washoe County School District are nationally** competitive for college admissions.



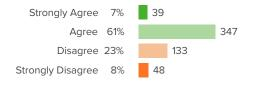
Favorable: 60%

#### Q.3: I feel like my work is valued by this District.



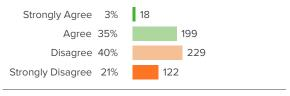
Favorable: 49%

#### Q.4: The District keeps me well-informed about changes in policies and initiatives that affect me.



Favorable: 68%

#### Q.5: Overall, I feel optimistic about the direction Washoe County School District is headed.



Favorable: 38%





# **Safety**

Your average

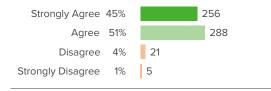
92%

576 responses

District average: 91% Washoe County School District

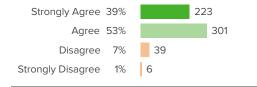
How did teachers & staff respond?

#### Q.1: I feel safe inside my school.



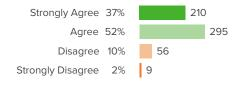
Favorable: 95%

#### Q.2: I feel safe outside around my school.



Favorable: 92%

#### Q.3: I feel safe leaving my school even when I am there late or on the weekends.



Favorable: 89%





# Social emotional learning

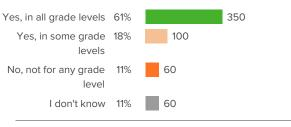
Your average 85%

576 responses

District average: **84%** Washoe County School District

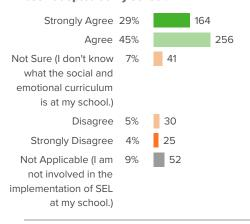
How did teachers & staff respond?

#### Q.1: Does your school follow an established written social and emotional learning curriculum?



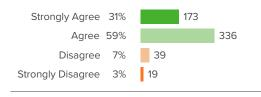
Favorable: 69%

#### Q.2: I feel confident in my ability to implement the social and emotional learning curriculum that has been adopted at my school.



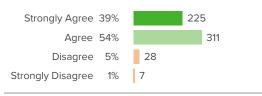
Favorable: 81%

#### Q.3: The adults in this school interact with one another in a way that models social and emotional competence.



Favorable: 90%

#### Q.4: The adults in this school are expected to actively promote students' social and emotional development.

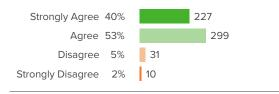


Favorable: 94%



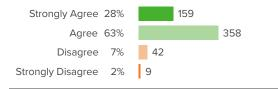


#### Q.5: All staff are expected to address students' social and emotional needs.



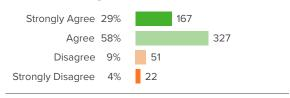
Favorable: 93%

#### Q.6: The adults in this school interact with students in a way that supports students' social and emotional skills.



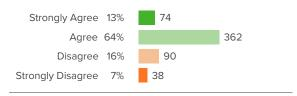
Favorable: 91%

#### Q.7: The culture at my school supports social and emotional learning.



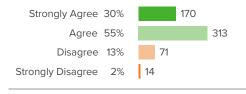
Favorable: 87%

#### Q.8: The culture in the district supports the development of students' social and emotional skills.



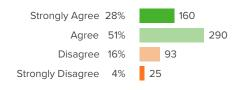
Favorable: 77%

#### Q.9: My school has developed a vision for academic, social, and emotional learning.



Favorable: 85%

#### Q.10: The vision for academic, social and emotional learning has been communicated to all school staff.



Favorable: 79%





### Staff collaboration

Your average 84%

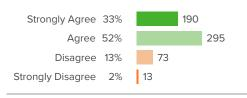
576 responses

District average:

83% Washoe County School District

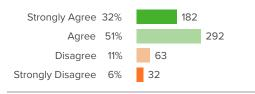
How did teachers & staff respond?

#### Q.1: There is a sense of teamwork among all school staff.



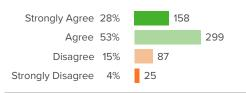
Favorable: 85%

#### Q.2: The school leadership makes a sustained effort to address staff concerns.



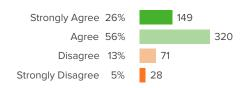
Favorable: 83%

#### Q.3: Staff at my school are recognized and appreciated for good work.



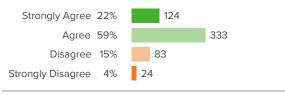
Favorable: 80%

#### Q.4: The school leadership makes sure that staff are involved in making plans and decisions that affect this school.



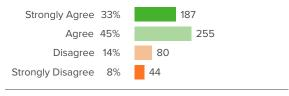
Favorable: 83%

#### Q.5: The school leadership makes sure that my administrative duties do not interfere with my essential role of educating students.



Favorable: 81%

#### Q.6: I feel comfortable raising issues and concerns that are important to me at my school.

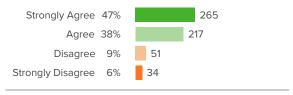


Favorable: 78%



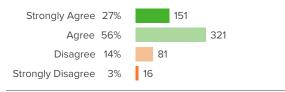


#### Q.7: I feel supported by my administrator.



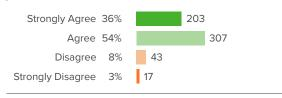
Favorable: 85%

# Q.8: My school provides me with the materials and resources needed to provide support for students of all abilities.



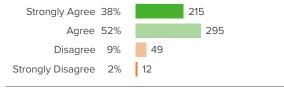
Favorable: 83%

# $\ensuremath{\mathsf{Q}}.9$ : I feel school leadership is clear about what my job is at this school.



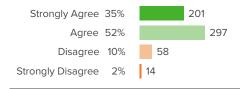
Favorable: 89%

#### Q.10: Staff are proud to work at this school.



Favorable: 89%

#### Q.11: I look forward to coming to this school every day.



Favorable: 87%





# **Staff-student relationships**

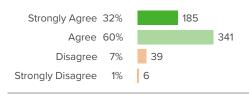
Your average

576 responses

District average: **92%** Washoe County School District

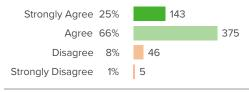
How did teachers & staff respond?

#### Q.1: Teachers and staff at my school care about every student.



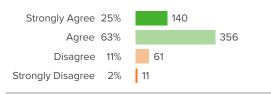
Favorable: 92%

#### Q.2: Teachers and staff at my school listen to students' ideas and opinions.



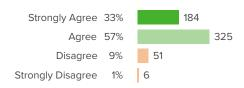
Favorable: 91%

#### Q.3: Teachers and staff at my school talk openly to students about school issues.



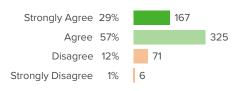
Favorable: 87%

Q.4: Every single student at our school knows at least one staff member who would help them with a personal problem.



Favorable: 90%

Q.5: Every single student at our school knows at least one staff member who would care if they were not in school.



Favorable: 86%





### Student behaviors

Your average

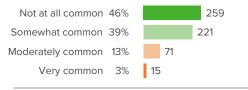
**76**%

576 responses

District average: **85%** Washoe County School District

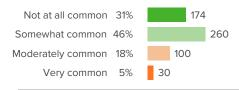
How did teachers & staff respond?

#### Q.1: How common are the following behaviors at this school? Student alcohol use



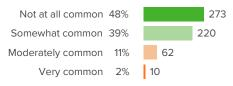
Favorable: 85%

#### Q.2: How common are the following behaviors at this school? Student drug use



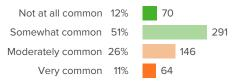
Favorable: 77%

#### Q.3: How common are the following behaviors at this school? Student tobacco use



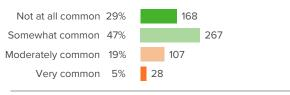
Favorable: 87%

#### Q.4: How common are the following behaviors at this school? Harassment or bullying among students



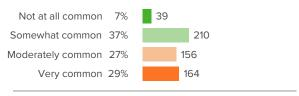
Favorable: 63%

#### Q.5: How common are the following behaviors at this school? Physical fighting between students



Favorable: 76%

#### Q.6: How common are the following behaviors at this school? Disruptive student behavior

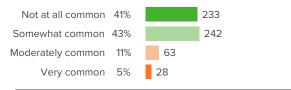


Favorable: 44%



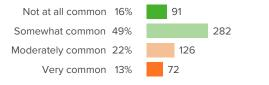


#### Q.7: How common are the following behaviors at this school? Racial/ethnic conflict among students



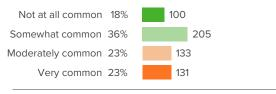
Favorable: 84%

#### Q.8: How common are the following behaviors at this school? Student depression or other mental health problems



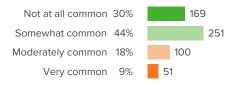
Favorable: 65%

#### Q.9: How common are the following behaviors at this school? Lack of respect of staff by students



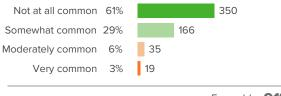
Favorable: 54%

#### Q.10: How common are the following behaviors at this school? Cutting classes or being truant



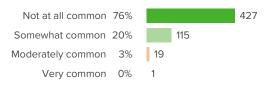
Favorable: 74%

#### Q.11: How common are the following behaviors at this school? Gang-related activity



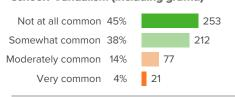
Favorable: 91%

#### Q.12: How common are the following behaviors at this school? Weapons possession



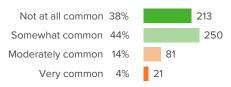
Favorable: 96%

#### Q.13: How common are the following behaviors at this school? Vandalism (including graffiti)



Favorable: 83%

#### Q.14: How common are the following behaviors at this school? Theft



Favorable: 82%





### **Work stress**

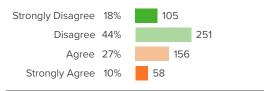
Your average

576 responses

District average: **73**% Washoe County School District

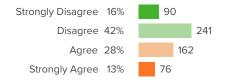
How did teachers & staff respond?

#### Q.1: I feel tense, restless, or anxious at work.



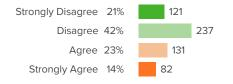
Favorable: 62%

#### Q.2: I feel burnt out.



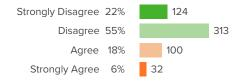
Favorable: 58%

#### Q.3: With this work pace I don't think I'll make it to the retiring age.



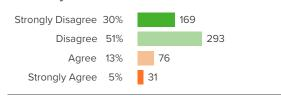
Favorable: 63%

#### Q.4: I'm disappointed in our staff's ways of handling our shared affairs.



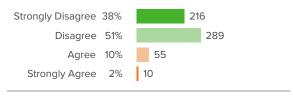
Favorable: 77%

#### Q.5: I often feel like an outsider in my work community.



Favorable: 81%

#### Q.6: I often feel I have failed in my work with students.

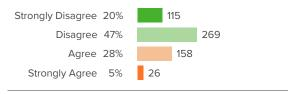


Favorable: 89%





# $\ensuremath{\mathbb{Q}}.7\ensuremath{\text{7}}$ Dealing with problem situations concerning students often upsets me.



Favorable: **68%** 





# **Other questions**

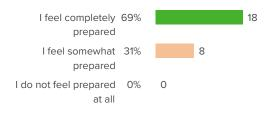
How did teachers & staff respond?

#### Q.1: Do you feel prepared to support your school's educators to teach Math Nevada Academic Content Standards?



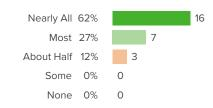
Favorable: 70%

#### Q.2: Do you feel prepared to support your school's educators to teach English Language Arts Nevada **Academic Content Standards?**



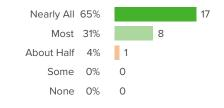
Favorable: 69%

Q.3: How many teachers in this school have fully incorporated Math Nevada Academic Content Standards into their teaching expectations and practice?



Favorable: 88%

Q.4: How many teachers in this school have fully incorporated English Language Arts Nevada **Academic Content Standards into their teaching** expectations and practice?

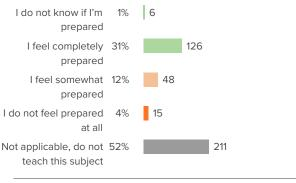


Favorable: 96%



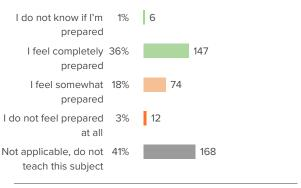






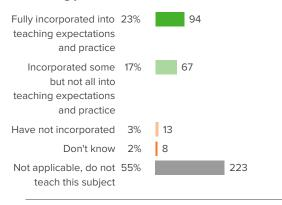
Favorable: **68%** 

#### Q.6: How prepared do you feel to teach English Language Arts Nevada Academic Content Standards?



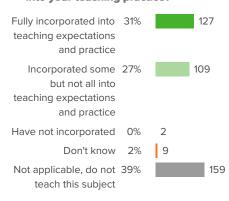
Favorable: 64%

# Q.7: To what extent have you incorporated Math Nevada Academic Content Standards into your teaching practice?



Favorable: 88%

#### Q.8: To what extent have you incorporated English Language Arts Nevada Academic Content Standards into your teaching practice?



Favorable: 96%